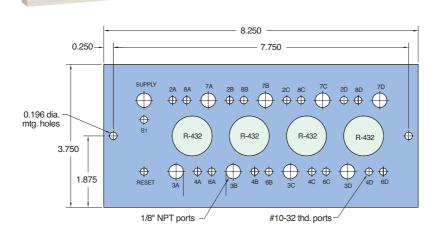


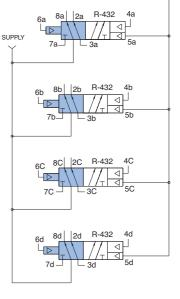
RESET



4-Way Valve Circuit Board (Common Supply)

Size: 3 3/4" x 8 3/16" x 9/16" thick - 4 modules Use: Provides mounting for four 4-way modular valves operating from a common supply. May utilize Clippard R-401, R-402, R-405, R-410, R-412, R-421, R-431, R-432, R-441, or R-442 valves. Supply and exhaust are tapped 1/8" NPT. Outputs are #10-32 tapped ports in the circuit board.





8 M-01

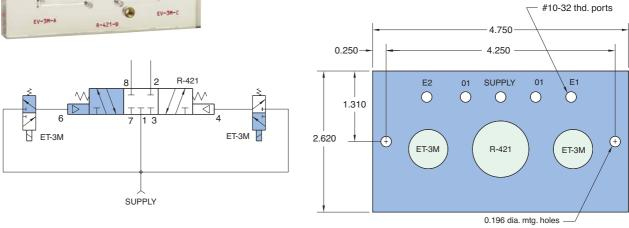
Circuit Board for Double Electronically Piloted Size: 2 5/8" x 4 3/4" x 9/16" thick - 1 module; 4-Way Valves

2 ET-3M-xx valves Use: Provides mounting platform for one R-402,

R-412 or R-421 pneumatically operated valve and two ET-3M valves for a double

10 EV-3M-EV-3M-R-421-8

electronic piloted control circuit Operation: Supply air passes to port 1 of the R-421 and to supply ports of the ET-3M valves. R-421 is a three position, center closed valve, spring centered. Electronic signal to either ET-3M will pilot R-421 giving corresponding output as long as that ET valve remains energized. Energizing both ET valves simultaneously will cancel out opposing pilots. Springs will return R-421 to center-closed position.



Clippard Instrument Laboratory, Inc. 877-245-6247 www.clippard.com