

MODULAR 3-WAY VALVE



R-301

3-Way Valve

Features:

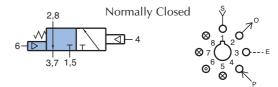
- Indicator shows valve in shaded position
- Multiple porting speeds pipingMicro gap construction snap
- action and no blow byBalanced design allows speed
- control at exhausts

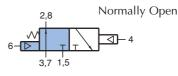
Performance:

Flow: 9 scfm @ 100 psig; 255 l/min @ 6.9 bars Pilot Pressure Minimum: 40 psig; 2.8 bars Temperature: 32° to 180° F Working Pressure: Vacuum to 150 psig;

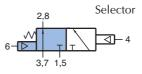
10.3 bars

Description: R-301 is a 3-way, spring return, fully ported, piloted valve. It can be used normally-OPEN, normally-CLOSED, as a diverter or as a selector. It can also be used as a 2-way valve by plugging the exhaust ports.

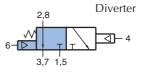


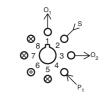












R-302

DDate

linimatic

3-Way Valve

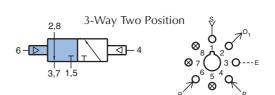
Features:

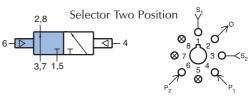
- Indicator shows valve in shaded position
- Multiple porting speeds piping
- Micro gap construction snap action and no blow by
- Balanced design allows speed control at exhausts

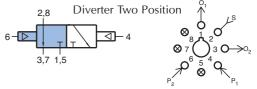
Performance:

Flow: 9 scfm @ 100 psig; 255 l/min @ 6.9 bars

Pilot Pressure Minimum: 20 psig; 1.4 bars **Temperature:** 32° to 180° F **Working Pressure:** 0 to 150 psig; 0 to 10.3 bars







Description:

R-302 is a 2-position, 3-way, double-piloted, fully-ported valve. It can be used normally-OPEN, normally-CLOSED,

as a 2-position diverter, as a 2-position selector, or as a 2-way valve by plugging the exhaust ports.